
# Dedham Public Schools

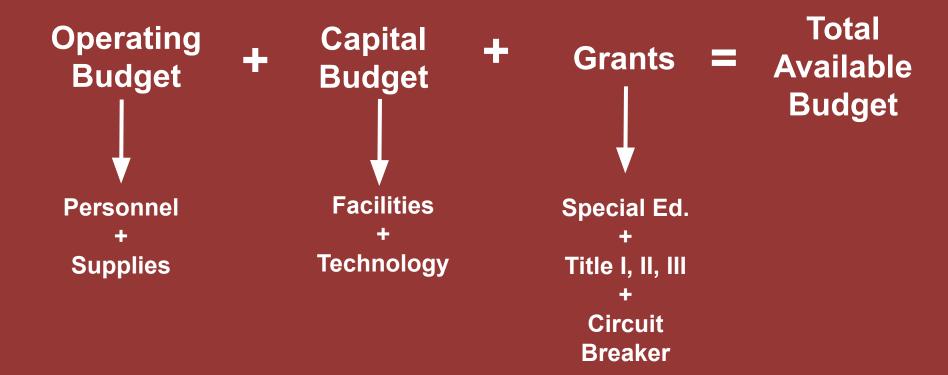
Home to America's first tax supported, free public school



### **Superintendent's Proposed FY23 Budget**

Wednesday, January 19, 2022

# FY23 (2022-23) Budget The "Big Picture"



### **FY23 Budget Development Process**

- October 2021 Facilities review of all buildings by Denise Moroney & Ed Gotgart
- November 2021 Capital projects needs developed and prioritized
- December 2021 Capital projects voted by Committee. Operating budget developed
- January 2022 Operating Budget requests reviewed individually with all stakeholders
- January 19 Operating Budget hearing and discussion
- January 26 State of the Schools Address
- February 2 School Committee votes operating budget
- March FY23 Capital Budget reviewed with Finance Committee
- March FY23 Operating Budget reviewed with Finance Committee
- May 16 FY23 Budgets voted at Spring Town Meeting

### **Recent Operating Budget History**

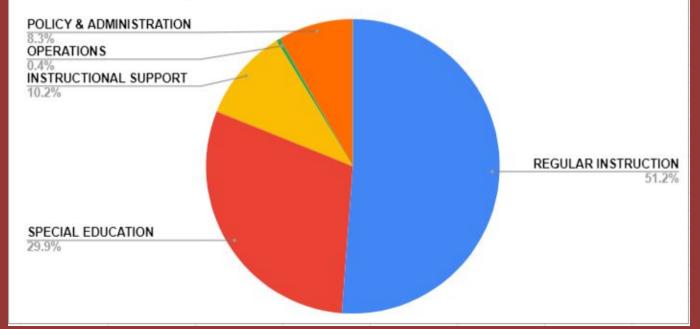
D.P.S. Operating Budget History								
Education	FY2018	FY2019	FY2020	FY2021	FY 2022	5-Year Average		
Approved Budget	\$37,493,652	\$39,001,100	\$40,833,100	\$42,576,992	\$44,371,206	\$40,855,210		
Change from prior year	\$1,413,844	\$1,507,448	\$1,832,000	\$1,743,892	\$1,794,214	\$1,658,280		
Percent Change	3.92%	4.02%	4.70%	4.27%	4.21%	4.22%		
Facilities	\$3,790,854	\$3,788,882	\$3,889,797	\$4,068,737	\$4,178,303	\$3,943,315		
Amount Increase	\$148,957	-\$1,972	\$100,915	\$178,940	\$109,566	\$107,281		
Percent Increase	4.09%	-0.05%	2.66%	4.60%	2.69%	2.80%		
Total Budget	\$41,284,506	\$42,789,982	\$44,722,897	\$46,645,729	\$48, <mark>54</mark> 9,509	\$44,798,525		
Change from prior year	\$1,562,801	\$1,505,476	\$1,932,915	\$1,922,832	\$1,903,780	\$1,765,561		
Percent Change	3.93%	3.65%	4.52%	4.30%	4.08%	4.10%		

### *FY23 Budget Drivers* "Level Service" Contractual Increases, Steps, Lanes

	FY22 Base Budget Education	\$44,371,206	
1	FY23 Collective Bargaining "Level Service" Increases	\$1,756,470	3.96%

#### **Education Personnel Costs Breakdown**





### **Budget Drivers** Special Education Out Of District Tuition \$250,000 Increase



# **Budget Drivers**

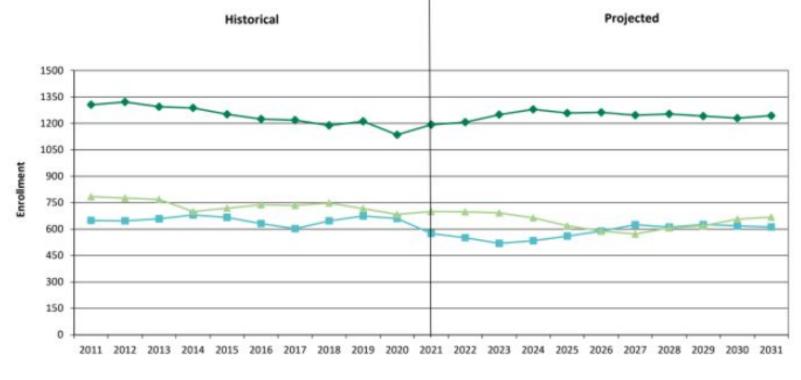
Enrollment Increase - Additional Gr. 5 Classroom at Greenlodge Continue with 4 classrooms in Gr. 2 at Avery

Elementary Class Sizes as of January 17, 2022											
	Gr. 1		Gr. 2	*1 12	Gr. 3		Gr. 4	90 - 90 90 - 90	Gr. 5	545	TOTAL
	Teacher	#	Teacher	#	Teacher	#	Teacher	#	Teacher	#	
	Regular Ed 1	17	Regular Ed 1	20	Regular Ed 1	18	Regular Ed 1	16	Regular Ed 1	17	
	Regular Ed 2	18	Regular Ed 2	20	Regular Ed 2	17	Regular Ed 2	14	Regular Ed 2	16	
Avery	Regular Ed 3	18	Regular Ed 3	20	Regular Ed 3	18	Regular Ed 3	15	Regular Ed 3	20	
	Regular Ed 4	16					Sub-Separate 1	2	Sub-Separate 1	6	
	Sub-Separate 1	1									
		70		60		53		47		59	289
	Regular Ed 1	18	Regular Ed 1	19	Regular Ed 1	18	Regular Ed 1	17	Regular Ed 1	22	
	Regular Ed 2	16	Regular Ed 2	20	Regular Ed 2	17	Regular Ed 2	16	Regular Ed 2	21	
Greenlodge	Regular Ed 3	20	Regular Ed 3	21	Regular Ed 3	18	Regular Ed 3	18			
	Sub-Separate 1	2	Sub-Separate 1	1	Sub-Separate 1	1	Sub-Separate 1	3	Sub-Separate 1	2	5
		56		61		54		54		45	270
	Regular Ed 1	14	Regular Ed 1	20	Regular Ed 1	19	Regular Ed 1	16	Regular Ed 1	18	
	Regular Ed 2	13	Regular Ed 2	21	Regular Ed 2	18	Regular Ed 2	17	Regular Ed 2	18	
Oakdale	Regular Ed 3	15	Regular Ed 3	22			Regular Ed 3	18	Regular Ed 3	17	
_		42		63		37		51		53	246
n' de la	Regular Ed 1	18	Regular Ed 1	16	Regular Ed 1	21	Regular Ed 1	13	Regular Ed 1	14	
Riverdale	Regular Ed 2	18	Regular Ed 2	16	Regular Ed 2	23	Regular Ed 2	13	Regular Ed 2	17	
		36		32		44		26		31	169
TOTALS		204		216		188		178		188	974

# **Budget Drivers**

NESDEC

#### **Historical & Projected Enrollments in Grade Combinations**



Additional Grade 5 Classroom at Greenlodge Additional Grade 2 Classroom added at Avery in 2021

## **FY23 Personnel Reductions**

Enrollment Decrease at DMS (1.0 FTE reduction) = \$70,000

## **Additional FY23 Personnel Requests**

<b>Elementary Classroo</b>	n Teachers (2.0 FTE)	= \$140,000
----------------------------	----------------------	-------------

- LifeStart Special Ed Teacher (1.0 FTE) = \$ 70,000
- STAR Program Paraprofessional (1.0 FTE) = \$ 29,000

## **FY23 Budget Reductions & Requests**

Reductions To Professional Development = - \$175,000

Yellow Bus Transportation Increase	=	\$ 50,000
------------------------------------	---	-----------

- ELL Family Support Liaison Stipends = \$24,000
- Stipends for drama, field trips, after school = \$42,500
- Various Expense Budget Requests = \$18,400

# Superintendent's Proposed FY23 Education Budget

### FY23 Superintendent Operating Budget Recommendations

	FY22 Base Budget Education	\$44,371,206	
1	FY23 Collective Bargaining "Level Service" Increases	\$1,756,470	3.96%
2	Special Education Out of District Tuition Increase	\$250,000	0.56%
3	Reductions to Currriculum, Instruction & Assessment	-\$175,000	-0.39%
4	District Bus Transportation (New 3-year contract)	\$50,000	0.11%
5	Personnel Requests/Reductions	\$169,000	0.38%
6	Stipend/Expense Requests	\$74,900	0.17%
	Total FY23 Budget Request Increase =	\$2,125,370	4.79%
	Total FY23 Education Budget Request =	\$46,496,576	

# Superintendent's Proposed FY23 Budget Facilities Department Request

#### FY23 School Facilities Operating Budget Recommendations

	FY22 Base Budget FACILITIES	\$4,178,303	
1	FY23 Collective Bargaining "Level Service" Increases	\$129,706	3.10%
2	0.5 FTE Custodial Addition at DHS	\$26,000	0.62%
4	Tree Removal, Pest Control, Building Repairs increases	\$38,800	0.93%
5	Uniform/Footwear Cost Increase	\$1,550	0.04%
	Total FY23 Budget Request Increase =	\$196,056	4.69%
	Total FY23 Facilities Budget Request =	\$4,374,359	

### **Overall FY23 Operating Budget Request Summary**

	FY23 Increase	FY23 Total	
FY23 Education Operating Budget Request	\$2,125,370	\$46,496,576	4.79%
FY23 Facilities Operating Budget Request	\$196,056	\$4,374,359	4.69%
Total FY23 Request	\$2,321,426	\$50,870,935	4.78%

